
Murphy Display and Diagnostic Module



MDDM Series

- Specifically Designed For SAE J1939 Controller Area Network (CAN) Equipment Applications
- Displays Over 30 Standard SAE J1939
 Parameters Broadcast by Major Engine and
 Transmission Manufacturers' ECM's
- Displays Active Faults and ECM Stored Fault Codes For Diagnosing Equipment Malfunctions
- Re-broadcasts Critical Data to MLink[™] Analog Gages

Description

The Murphy Display and Diagnostic Module (MDDM) is the keystone in a line of components manufactured by FWMurphy as part of its J1939 MurphyLink™ System. The J1939 MurphyLink™ System has been developed to meet the needs for instrumentation and control on electronically controlled engines communicating using the SAE J1939 Controller Area Network (CAN).

The MDDM is a powerful, easy to use multifunction tool that enables the operator to view many different engine parameters and engine service codes.

The MDDM includes a two line by eight character backlit LCD display. The top line displays data labels, i.e. "EngHrs". The bottom line displays appropriate units information i.e "80 psi" for oil pressure.

The UP and DOWN push buttons located on the front of the MDDM, are used for scrolling through the parameters and viewing the menu list. Two LEDs (amber and red) are used to annunciate active fault messages received by the MDDM.

Other components in the system are microprocessor-based analog gauges for displaying critical engine data broadcast by the ECM: engine RPM, oil pressure, coolant temperature, system voltage, etc., a combination audible alarm and relay unit for warning and shutdown annunciation. Up to 32 components may be linked to the MDDM by an RS485 daisy chained twisted pair cable up to 1,000 meters from the MDDM. The MDDM and all connected components can be powered by 12 or 24 volt systems, are back lit using LEDs, and are 100% environmentally sealed.

Engine Parameters

The following are some of the engine parameters displayed by the MDDM in English or Metric units (when applicable):

- Engine Hours
- Engine RPM
- System Voltage
- % Engine Load at the current RPM
- Coolant Temperature
- Oil Pressure
- Fuel Economy
- Throttle Position
- Manifold Air Temperature
- Current Fuel Consumption
- Active Service Codes
- Stored Service Codes from the engine
- Set the Units for display
- View Engine Configuration Parameters

Applications

The Murphy Display and Diagnostic Module is a low-cost solution for your instrumentation needs on stationary or mobile equipment applications.

Specifications

Bezel: Stainless Steel (Black Optional). **Membrane Switch:** Polyester.

Case/Clamp: Nickel Plated Steel,

Aluminum Killed, QQ-S-698.

Maximum Panel Thickness:

0.30 inch. (8 mm).

Mounting Hole:

2.062 inch (52 mm) in diameter.

Dial: White on Black.

Reversed Polarity:

Withstands reversed battery terminal polarity indefinitely within operating temperatures.

CAN BUS: SAE J1939 Compliant.

Auxiliary Gage Communication: RS485.

Operating Voltage: 8 VDC Minimum to 32 VDC Maximum.

Operating Temperature:

-4 to 158°F (-20 to 70°C).

Storage Temperature:

-40 to 185°F (-40 to 85°C).

Shipping Weights (all models): 1 lb. (45 g.).

Shipping Dimensions (all models):

5-1/2 x 5-1/2 x 5-1/2 in. (140 x 140 x 140 mm).

Warranty

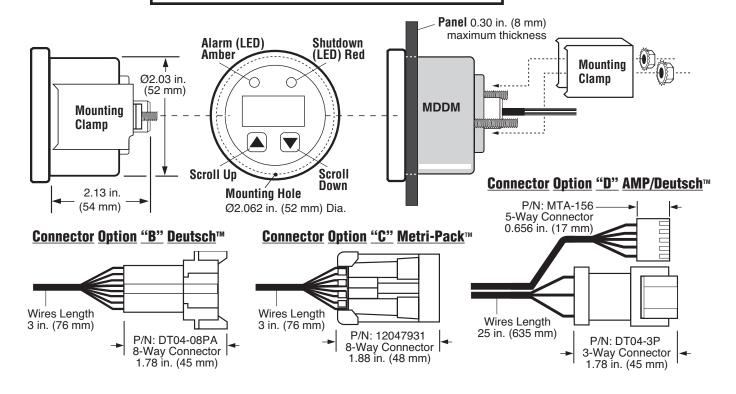
A limited warranty on materials and workmanship is given with this FW Murphy product. A copy of the warranty may be viewed or printed by going to www.fwmurphy.com/support/warranty.htm



Dimensions

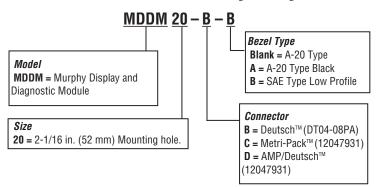


IMPORTANT: The MDDM display is best viewed either straight on or at the 6 o'clock position.



How to Order

To order the MDDM use the model number designation diagram below.



Accessories

MurphyLink™ Analog Gages

MLA20-A-100-A = Oil Engine Pressure

MLA20-B-250-A = Coolant Temperature

MLA20-C-12-A = Voltmeter 12 VDC

MLA20-C-24-A = Voltmeter 24 VDC

MLA20-D-100-A = Percent Load @Current Speed

MLA20-E-400-A = Gear Oil Pressure

MLA20-F-250-A = Gear Oil Temperature

MLA35-T-3000-A = Tachometer

MLA35-S-85-A = Speedometer

MLAA20 = Audible Alarm

MLVC2412 = Regulator for 24 VDC systems



FW Murphy

P.O. Box 470248 Tulsa, Oklahoma 74147 USA +1 918 317 4100 fax +1 918 317 4266

e-mail sales@fwmurphy.com www.fwmurphy.com

CONTROL SYSTEMS & SERVICES DIVISION

P.O. Box 1819; Rosenberg, Texas 77471; USA +1 281 633 4500 fax +1 281 633 4588 e-mail sales@fwmurphy.com

MURPHY DE MEXICO, S.A. DE C.V.

Blvd. Antonio Rocha Cordero 300, Fracción del Aguaje San Luis Potosí, S.L.P.; México 78384 +52 444 8206264 fax +52 444 8206336 Villahermosa Office +52 993 3162117 e-mail ventas@murphymex.com.mx www.murphymex.com.mx

FRANK W. MURPHY, LTD.

Church Rd.; Laverstock, Salisbury SP1 1QZ; U.K. +44 1722 410055 fax +44 1722 410088 e-mail sales@fwmurphy.co.uk www.fwmurphy.co.uk

MURPHY SWITCH OF CALIFORNIA

41343 12th Street West Palmdale, California 93551-1442; USA +1 661 272 4700 fax +1 661 947 7570 e-mail sales@murphyswitch.com www.murphyswitch.com

MACQUARRIE CORPORATION

1620 Hume Highway Campbellfield, Vic 3061; Australia +61 3 9358 5555 fax +61 3 9358 5558 e-mail murphy@macquarrie.com.au



In order to consistently bring you the highest quality, full featured products, we reserve the right to change our specifications and designs at any time.